TOL RATE TABLE * (As at 01 Apr 24)

| | Use | TOL Rate * (per month) | | | | |
|-----|--|--|--|--|--|--|
| S/N | Sector | Central | Suburban | Outlying | Offshore | Remarks |
| | MK/TS | TS 1 - 13, 19 - 22, 24 - 28 | MK 1 - 5, 10, 15 - 18, 22 - 28, 30, Sentosa and Pulau Brani and TS 14 - 18, 23, 29 - 30 | MK 6 - 9, 11 - 14, 19 - 21, 29, 31 (Except Pulau Seletar) | MK 32 - 34 (Except Sentosa and Pulau Brani) & Pulau Seletar | |
| | Outdoor Refreshment Area (ORA) (a) First 100 sqm or Part Thereof | \$34.12 psm w/GST (\$31.30 psm w/o GST) | \$28.01 psm w/GST (\$25.70 psm w/o GST) | \$22.89 psm w/GST (\$21.00 psm w/o GST) | - - | - |
| | (b) Additional Area Above First 100 sqm | \$25.40 psm w/GST (\$23.30 psm w/o GST) | , | \$17.22 psm w/GST (\$15.80 psm w/o GST) | - | |
| 2 | Show Flat | | | | | |
| | (a) Show Flat Structure (b) Other Related Areas | \$17.77 psm w/GST (\$16.30 psm w/o GST) \$3.00 psm w/GST | \$13.13 psm w/GST (\$12.05 psm w/o GST) \$1.58 psm w/GST | \$9.76 psm w/GST (\$8.95 psm w/o GST) \$1.36 psm w/GST | - | (1) The rates for item (a) are based on floor area. (2) A separate TOL fee will be charged for parking area found |
| | (b) Other Related Aleas | (\$2.75 psm w/o GST) | (\$1.45 psm w/o GST) | (\$1.25 psm w/o GST) | - | within the show flat site. The respective parking rates stated in this table apply. |
| 3 | Event Space (With Sales) (a) First 500 sqm or Part Thereof | \$2.78 psm per day | w/GST | | | (1) The minimum TOL fee is based on area of 100 sqm. (2) The rates also apply to product promotion area and dining |
| | (a) First 500 Sqiii of Fait Thereof | w/GST (\$2.55 psm per day w/o GST) | | | - | |
| | (b) Additional Area of 1,500 sqm or Part Thereof | \$1.36 psm per day w/GST (\$1.25 psm per day w/o GST) | | | - | area for F&B booths. (3) Examples : Pasar Malam, Flea Market, Car Boot Sales & |
| | (c) Additional Area Above First 2,000 sqm | \$1.09 psm per day w/GST (\$1.00 psm per day w/o GST) | \$0.98 psr w/C (\$0.90 psi w/o C | SST m per day | - | Bazaar. |
| | | Please refer to exa | xample 1 at note 7 of page 4 on how to calculate the TOL fee. | | | |
| 4 | Event Space (With No or Ancillary Sales) | | | | | |
| | (a) First 500 sqm or Part Thereof | \$1.64 psm per day w/GST (\$1.50 psm per day w/o GST) | \$1.47 psr w/C (\$1.35 psr w/o (| GST m per day | - ba | (1) The minimum TOL fee is based on area of 100 sqm. 2) Rates are only applicable for event with ancillary sales / roduct promotion area (including). |
| | (b) Additional Area of 1,500 sqm or Part Thereof | \$1.20 psm per day w/GST (\$1.10 psm per day w/o GST) | \$1.09 psr w/C (\$1.00 psr w/o 0 | GST m per day | - | dining area for F&B booths) that is not more than 30% of total area. Rates for 'Event Space (With Sales)' are applicable if ancillary sales / product promotion area |
| | (c) Additional Area Above First 2,000 sqm | \$0.87 psm per day w/GST (\$0.80 psm per day w/o GST) | | SST m per day | - | (including dining area for F&B booths) is more than 30% of total area. (3) Examples: Concert, Fashion Show, Circus, Corporate Family Day such as Fun Fair or Movie Screening and Sports Events such as Marathons. |
| | | Please refer to example 2 at note 7 of page 4 on how to calculate the TOL fee. | | | | |

TOL RATE TABLE * (As at 01 Apr 24)

| S/N | Use | | Remarks | | | |
|-----|---|--|--|--|--|--|
| 3/N | Sector | Central | Suburban | Outlying | Offshore | Remarks |
| | MK/TS | TS 1 - 13, 19 - 22, 24 - 28 | MK 1 - 5, 10, 15 - 18, 22 - 28, 30, Sentosa and Pulau Brani and TS 14 - 18, 23, 29 - 30 | MK 6 - 9, 11 - 14, 19 - 21, 29, 31 (Except Pulau Seletar) | MK 32 - 34 (Except Sentosa and Pulau Brani) & Pulau Seletar | |
| 5 | Project Sign at Construction Site | \$71.18 psm w/GST (\$65.30 psm w/o GST) | \$50.90 psm w/GST (\$46.70 psm w/o GST) | | \$14.39 psm w/GST (\$13.20 psm w/o GST) | Based on display area of the project sign. |
| 6 | Worksite to Support Construction Project Only | | | | | |
| | (a) Entire Site | | | | | |
| | (i) First 10,000 sqm or Part Thereof | | \$2.18 psm w/GST (\$2.00 psm w/o GST) | | \$0.87 psm w/GST (\$0.80 psm w/o GST) | the site, exclusive of access road leading to the site. (2) The rates for item (a) are not applicable for precast fabrication |
| | (ii) Additional Area Above First 10,000 sqm | | \$1.36 psm w/GST (\$1.25 psm w/o GST) | | \$0.55 psm w/GST (\$0.50 psm w/o GST) | yard and concrete batching plant (including liquefied soil stabiliser batching plant), including any ancillary uses such as storage and site office within the entire site. |
| | | | | | | (3) Land areas of different locations for the same project cannot be combined together in the application of the TOL fee tiered rates. |
| | (b) Commercial Add-On | | | | | The rates for item (b) are to be applied to the floor area from 1st storey onwards. |
| | (i) Site Office | | \$5.45 psm w/GST (\$5.00 psm w/o GST) | | \$2.18 psm w/GST (\$2.00 psm w/o GST) | (1) The rates for item (b)(i) are applicable to site office for worksite related uses. |
| | | | | | | (2) The area under item (b)(i) includes training rooms and circulation areas within the site office. |
| | (ii) Commercial Area | | \$5.45 psm w/GST (\$5.00 psm w/o GST) | | \$2.18 psm w/GST (\$2.00 psm w/o GST) | The area under item (b)(ii) includes minimart, canteen and barber shop. |
| | | Please refer to example 3 at note 7 of page 4 on how to calculate the TOL fee. | | | | For exceptional sites, please contact SLA. |

TOL RATE TABLE * (As at 01 Apr 24)

| | Use | | | | | |
|-----|--|--|--|--|--|--------------------------------|
| S/N | Sector | Central | Suburban | Outlying | Offshore | Remarks |
| | MK/TS | TS 1 - 13, 19 - 22, 24 - 28 | MK 1 - 5, 10, 15 - 18, 22 - 28, 30, Sentosa and Pulau Brani and TS 14 - 18, 23, 29 - 30 | MK 6 - 9, 11 - 14, 19 - 21, 29, 31 (Except Pulau Seletar) | MK 32 - 34 (Except Sentosa and Pulau Brani) & Pulau Seletar | |
| 7 | Car Parking | | | | | |
| | (a) Monthly Parking | | | | | |
| | (i) First 100 Lots or Part Thereof | \$132.98 per lot w/GST (\$122.00 per lot | \$69.76 per lot w/GST (\$64.00 per lot | \$55.59 per lot w/GST (\$51.00 per lot | - | - |
| | (ii) Next 200 Lots or Part Thereof | w/o GST) \$106.28 per lot w/GST (\$97.50 per lot w/o GST) | w/o GST) \$56.14 per lot | w/o GST) \$44.69 per lot w/GST (\$41.00 per lot w/o GST) | - | |
| | (iii) Additional Lots Above First 300 Lots | \$99.74 per lot w/GST (\$91.50 per lot w/o GST) | \$54.50 per lot w/GST (\$50.00 per lot w/o GST) | \$41.42 per lot w/GST (\$38.00 per lot w/o GST) | - | |
| | | Please refer to example 4 at note 7 of page 4 on how to calculate the TOL fee. | | | | |
| | (b) Short-Term Parking | | Case-By-C | Case Basis | | For parking less than a month. |
| 8 | Heavy Vehicle, Lorry and Coach Parking | | | | | |
| | (i) First 100 Lots or Part Thereof | \$163.50 per lot w/GST (\$150.00 per lot w/o GST) | \$104.64 per lot w/GST (\$96.00 per lot w/o GST) | \$89.38 per lot w/GST (\$82.00 per lot w/o GST) | - | For non-tender site only. |
| | (ii) Next 200 Lots or Part Thereof | \$130.80 per lot w/GST (\$120.00 per lot w/o GST) | \$83.93 per lot w/GST (\$77.00 per lot w/o GST) | \$70.85 per lot w/GST (\$65.00 per lot w/o GST) | - | |
| | (iii) Additional Lots Above First 300 Lots | \$123.17 per lot w/GST (\$113.00 per lot w/o GST) | \$78.48 per lot w/GST (\$72.00 per lot w/o GST) | \$66.49 per lot w/GST (\$61.00 per lot w/o GST) | - | |
| 9 | Motorcycle Parking | \$13.08 per lot w/GST - (\$12 per lot w/o GST) | | | - | |
| 10 | Location Filming / Photoshoot | | | | | |
| | (a) 1 - 5 day(s) | \$130.80 per day w/GST (\$120 per day w/o GST) | | | (1) The TOL fee is on a "per property address" basis. | |
| | (b) 6 days - 30 days | \$654.00 w/GST (\$600 w/o GST) | | | (2) The fees for item (b) to (d) are one-time fee. | |
| | (c) Up to 60 days | \$1,308.00 w/GST (\$1,200 w/o GST) | | | (3) Use of the property/land beyond 90 days is subject to availability of the property/land | |
| | (d) Up to 90 days | \$1,962.00 w/GST (\$1,800 w/o GST) | | | and approval from SLA and other relevant authorities. If approved, the TOL fee of \$654 w/GST will apply to each 30-day period. | |
| 11 | Wedding | \$54.50 per day w/GST (\$50 per day w/o GST) | | | - | |
| 12 | Funeral Wake | \$27.25 per application w/GST (\$25 per application w/o GST) | | | - | |

TOL RATE TABLE * (As at 01 Apr 24)

| S/N | Use | TOL Rate * (per month) | | | | Remarks |
|-----|--------|--------------------------------|--|----------------------------------|--|---------|
| 3/N | Sector | Central | Suburban | Outlying | Offshore | Remarks |
| | MK/TS | TS 1 - 13, 19 - 22, 24 - 28 | MK 1 - 5, 10, 15 - 18, 22 - 28, 30, Sentosa and Pulau Brani and TS 14 - 18, 23, 29 - 30 | 19 - 21, 29, 31 (Except Pulau | MK 32 - 34 (Except Sentosa and Pulau Brani) & Pulau Seletar | |

* Note :

- (1) Use of the property/land is subject to availability of the property/land and approval from SLA and other relevant authorities.
- (2) The TOL rates in this table would normally apply. SLA reserves the right to vary the TOL rates at any time, on case-by-case basis.
- (3) The TOL fee payable shall be that which SLA confirms to be the prevailing rate as at the date the TOL commences.
- (4) The TOL rates are on per month basis, unless otherwise stated.
- (5) The TOL rates are for land, unless otherwise stated.
- (6) TOL fee will be computed based on (TOL Rate x area) + GST. $\label{eq:example:TOLFe} \text{Example: TOL Fee} = (\$2.55 \text{ psm per day x } 500 \text{ sq m}) + 9\% \text{ GST} = \$1,275 + \$114.75 \text{ } (9\% \text{ GST}) = \$1,389.75 \text{ per day } 1.00 \text{ psg m} = \$1,275 + \$114.75 \text{ } (9\% \text{ GST}) = \$1,389.75 \text{ per day } 1.00 \text{ psg m} = \$1,275 + \$114.75 \text{ } (9\% \text{ GST}) = \$1,389.75 \text{ per day } 1.00 \text{ psg m} = \$1,275 + \$114.75 \text{ } (9\% \text{ GST}) = \$1,389.75 \text{ per day } 1.00 \text{ psg m} = \$1,275 + \$114.75 \text{ } (9\% \text{ GST}) = \$1,389.75 \text{ per day } 1.00 \text{ psg m} = \$1,275 + \$114.75 \text{ } (9\% \text{ GST}) = \$1,389.75 \text{ per day } 1.00 \text{ psg m} = \$1,275 + \$114.75 \text{ } (9\% \text{ GST}) = \$1,389.75 \text{ per day } 1.00 \text{ psg m} = \$1,275 + \$114.75 \text{ } (9\% \text{ GST}) = \$1,389.75 \text{ per day } 1.00 \text{ psg m} = \$1,275 + \$114.75 \text{ } (9\% \text{ GST}) = \$1,389.75 \text{ per day } 1.00 \text{ psg m} = \$1,275 + \$114.75 \text{ } (9\% \text{ GST}) = \$1,389.75 \text{ per day } 1.00 \text{ psg m} = \$1,275 + \$114.75 \text{ } (9\% \text{ GST}) = \$1,389.75 \text{ } (9\% \text{ GST}) = \$1,275 + \$114.75 \text{ } (9\% \text{ }$
- (7) Examples of calculating the amount of TOL fee, $\underline{\text{inclusive}}$ of GST :

Example 1

Use: Event Space (With Sales)

Sector : Central Land Area 500 sqm Number of Storeys for Structure Constructed on Site : 100 sam Floor Area of 2nd Storey of Structure: Total Area: 600 sqm

First 500 sqm: \$2.55 psm per day x 500 sqm = \$1,275 per day Balance 100 sqm: \$1.25 psm per day x 100 sqm = \$125 per day

Amount of TOL Fee without GST : \$1,275 +\$125 = \$1,400 per day Amount of TOL Fee with GST: \$1,400 + \$126 = \$1,526 per day

Example 2

Use: Event Space (With No or Ancillary Sales)

Sector: Suburban Land Area 800 sqm Number of Storeys for Structure Constructed on Site : 2 300 sqm Floor Area of 2nd Storey of Structure : Total Area: 1.100 sam Sales / Product Promotion Area Within Site: 200 sqm

Check: % of Sales / Product Promotion Element 200 sqm 1,100 sqm 18%

First 500 sam: \$1.35 psm per day x 500 sqm = \$675 per day Balance 600 sam: \$1.00 psm per day x 600 sqm = \$600 per day

Amount of TOL Fee without GST: \$675 + \$600 = \$1,275 per dayAmount of TOL Fee with GST: \$1,275 + \$114.75 = \$1,389.75 per day

Example 3

Use: Worksite to Support Construction Project Only

Sector: Suburban Land Area of Entire Site: 15,000 sqm Floor Area of Site Office: 1,000 sqm Area of Minimart - Commercial Area: 50 sam

Base TOL Fee for Entire Site: First 10,000 sqm : 2.00 psm per month 10,000 sqm = 20,000 per monthBalance 5,000 sqm : \$1.25 psm per month x 5,000 sqm = \$6,250 per month

Base TOL fee for entire site : \$20,000 + \$6,250 = \$26,250 per month

5.00 psm per month x 1,000 sqm = 5,000 per month

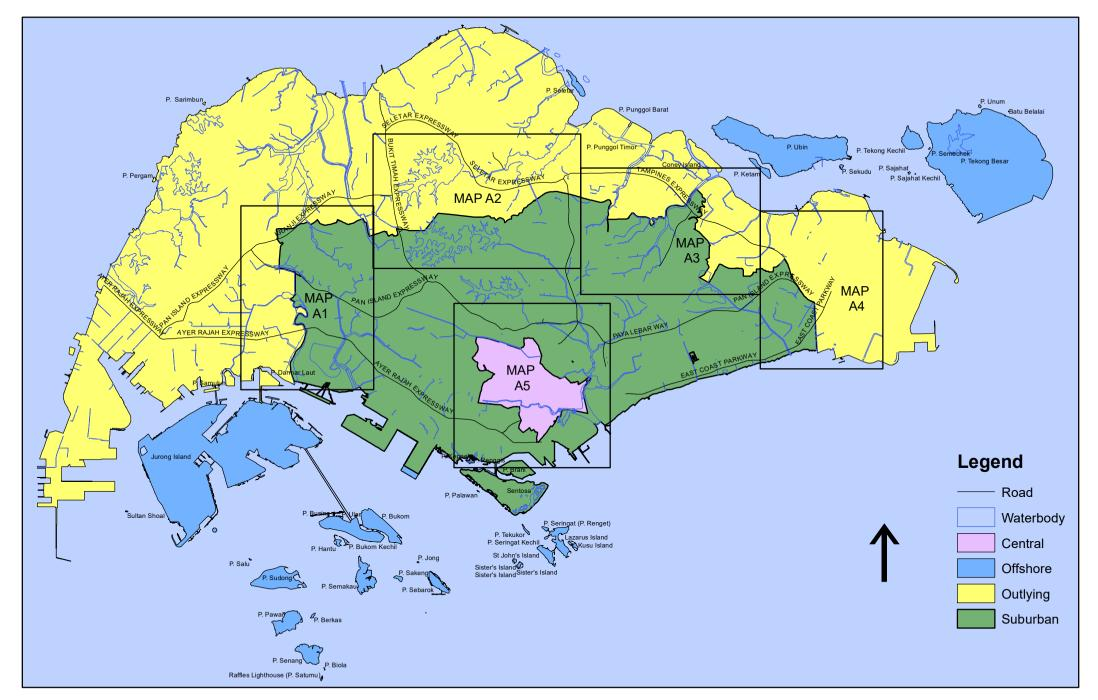
Additional TOL Fee for Site Office : Additional TOL Fee for Minimart: \$5.00 psm per month x 50 sqm = \$250 per month Amount of TOL Fee without GST: \$26,250 + \$5,000 + \$250 = \$31,500 per month Amount of TOL Fee with GST: \$31,500 + \$2,835 = \$34,335 per month

Example 4

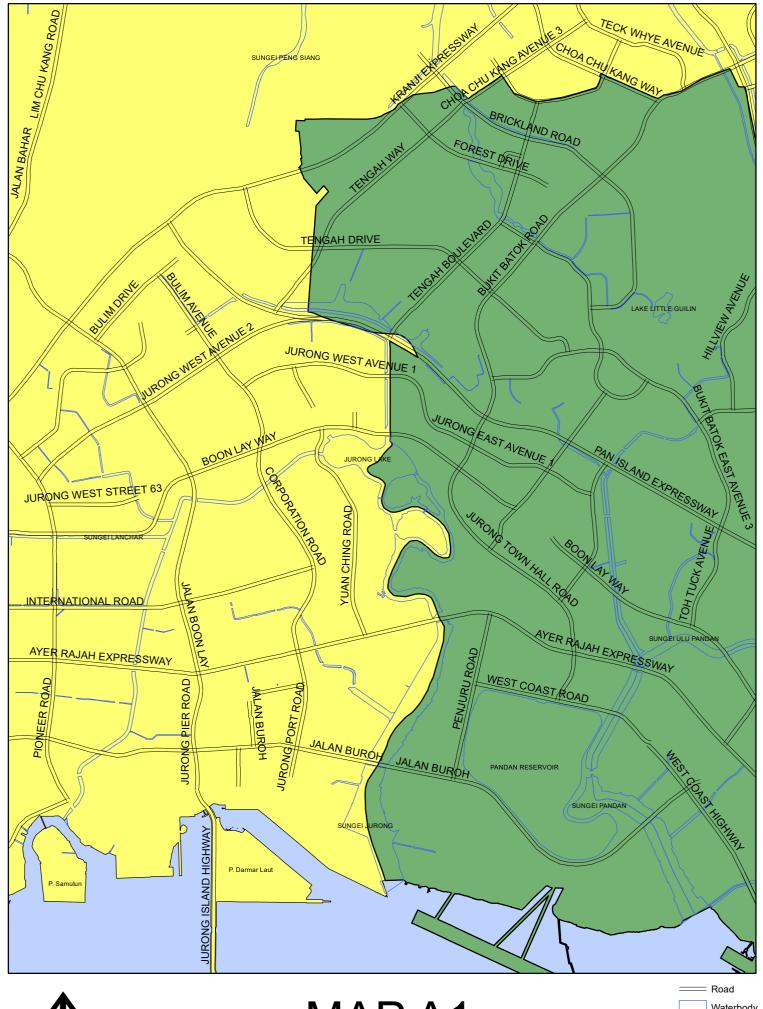
Use: Car Parking Sector: Outlying Number of Lots: 350 Lots

First 100 Lots: 51.00 per lot per month x 100 lots = 5,100 per month Next 200 Lots: \$41.00 per lot per month x 200 lots = \$8,200 per month \$38.00 per lot per month x 50 lots = \$1,900 per month \$5,100 + \$8,200 + \$1,900 = \$15,200 per month Balance 50 Lots: Amount of TOL Fee without GST :

\$15,200 + \$1,368 = \$16,568 per month Amount of TOL Fee with GST:



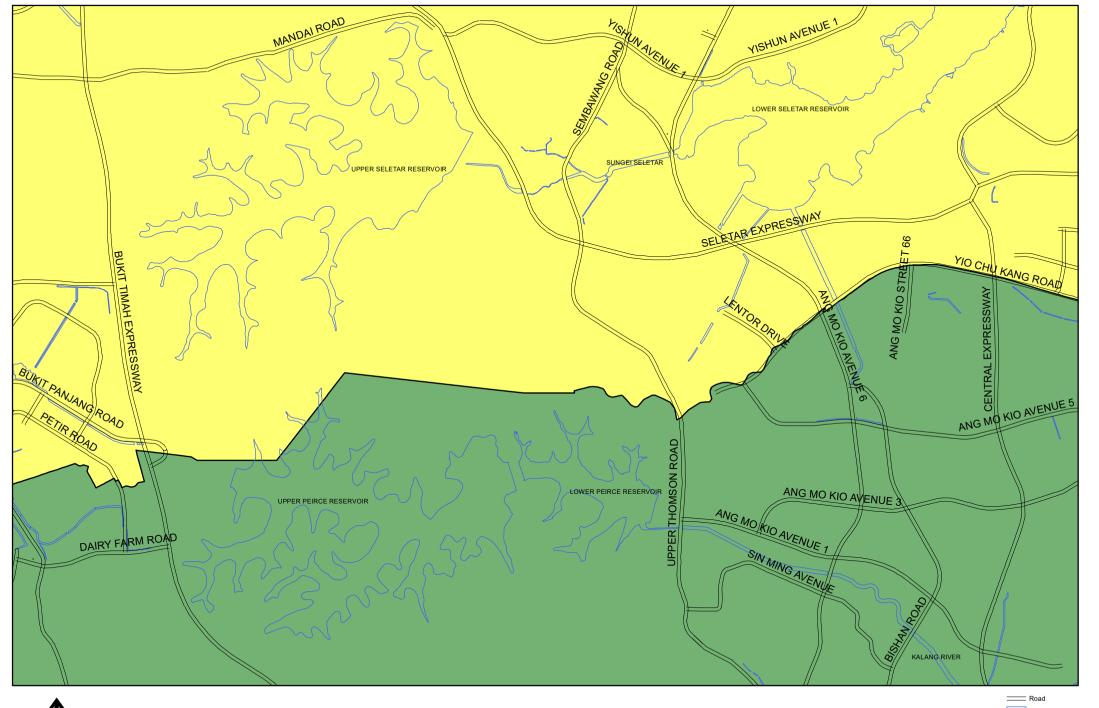
MAP A

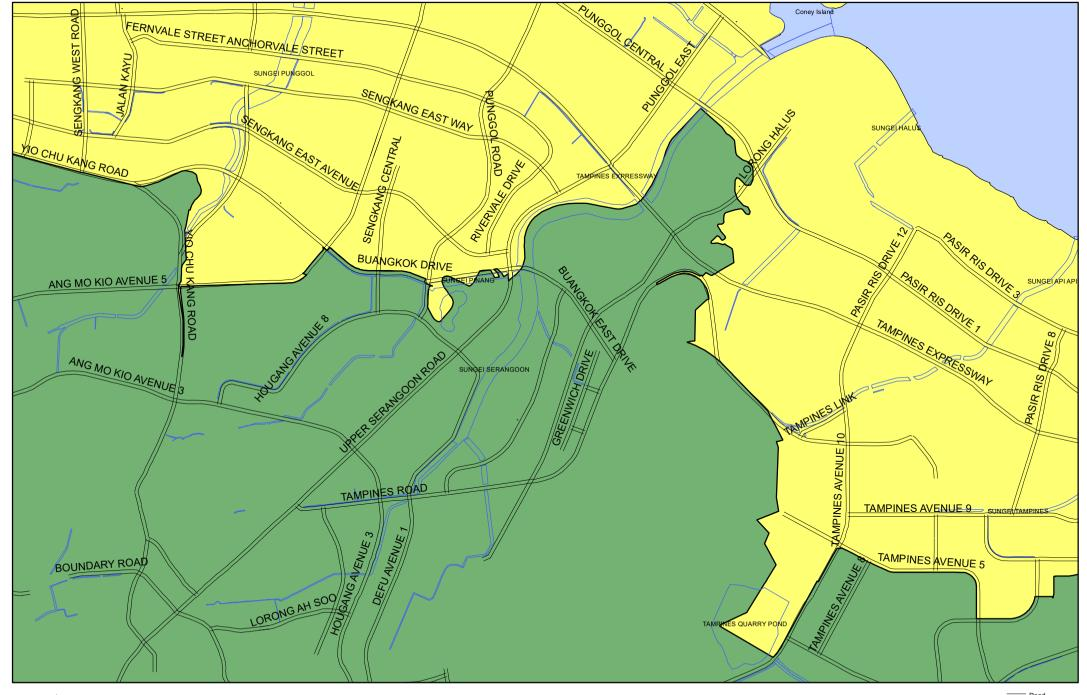


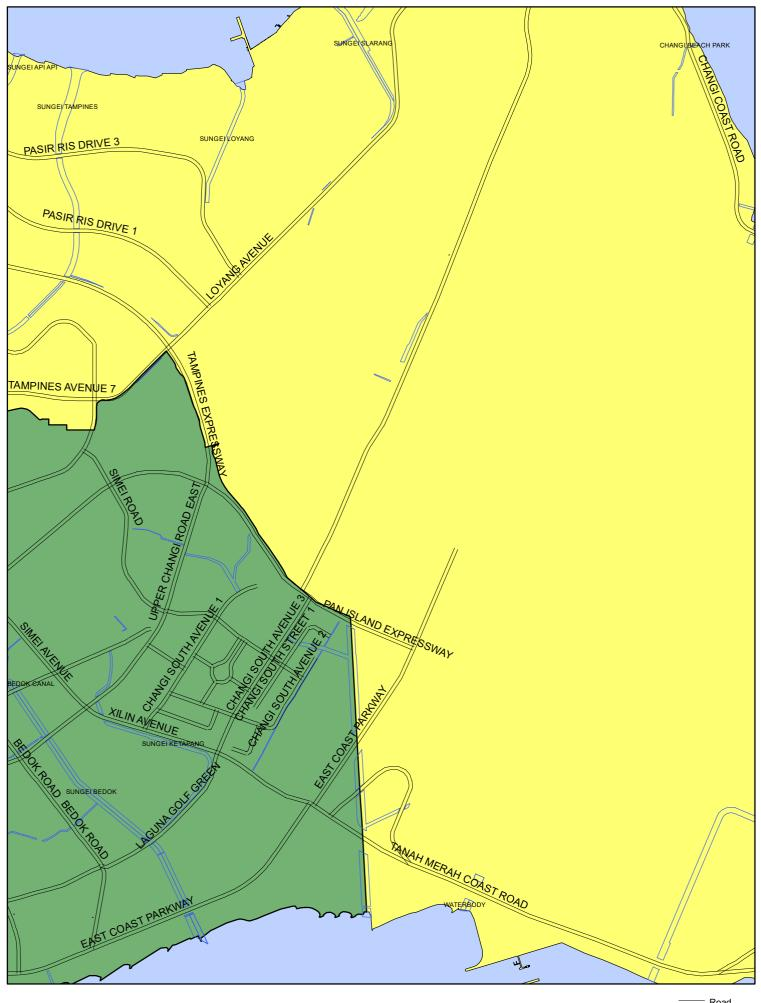


MAP A1





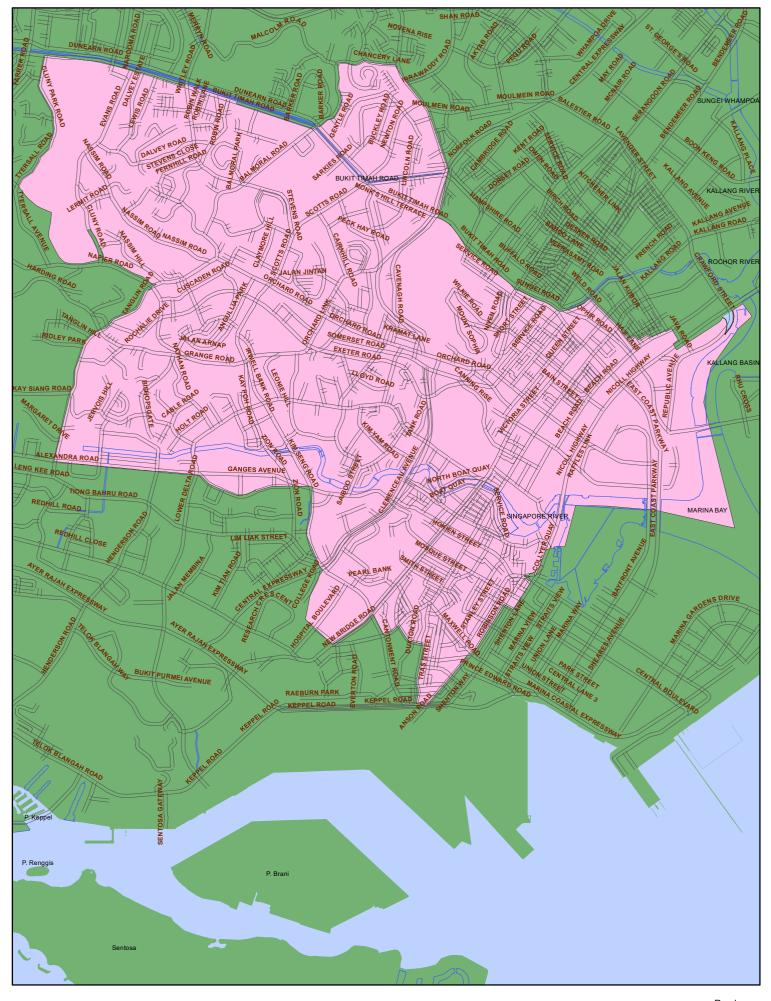






MAP A4

Road
Waterbody
Outlying
Suburban





Road
Waterbody
Central
Suburban